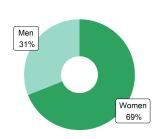


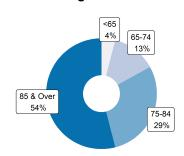


#### ASSISTED LIVING RESIDENTS

#### Resident Gender



### Resident Age



# **Activities of Daily Living**



**59%** need help with


65% need help with dressing

55% need help with toileting

47% need help with bed transfer

34% need help with

## **Common Conditions**



19% diabetes



heart disease

depression



# **ASSISTED LIVING PROVIDERS**

**1,722** assisted living communities

9% of residents rely on Medicaid for their long term care in assisted living

## **ECONOMIC IMPACT**

Workforce

**Economic Activity** 

Tax Revenue

**7,156** direct jobs \$637.7 Million direct

\$50.6 Million state/local

**9,916** total\* jobs **\$1.12** Billion total\*

\$103.9 Million federal

\*Total impact is the sum of direct, indirect, and induced effects on the economy of the state. Sources: CDC/NCHS, National Post-acute and Long-Term Care Study (2020), State Licensure Website (Accessed May 2023) IMPLAN Economic Impact Data and Software (2021)