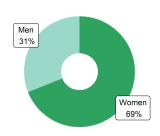


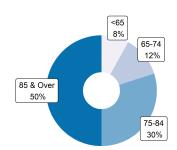


### **ASSISTED LIVING RESIDENTS**

#### **Resident Gender**



### **Resident Age**



# **Activities of Daily Living**



34%
need help with walking

42%
need help with dressing

35%
need help with toileting

26%
need help with bed transfer

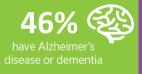
23%
need help with eating

## **Common Conditions**















# **ASSISTED LIVING PROVIDERS**

206 assisted living communities

22% of residents rely on Medicaid for their long term care in assisted living

# **ECONOMIC IMPACT**

Workforce	Economic Activity	Tax Revenue
<b>1,649</b> direct jobs	\$131.5 Million direct	\$8.8 Million state/local
<b>2,380</b> total* jobs	\$242.3 Million total*	<b>\$21.9</b> Million federal

<sup>\*</sup>Total impact is the sum of direct, indirect, and induced effects on the economy of the state.

Sources: CDC/NCHS, National Post-acute and Long-Term Care Study (2020), State Licensure Website (Accessed May 2023) IMPLAN Economic Impact Data and Software (2021)

