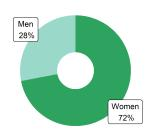


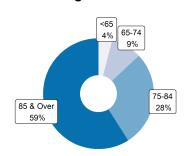


### ASSISTED LIVING RESIDENTS

#### Resident Gender



#### Resident Age



# **Activities of Daily Living**



49% need help with

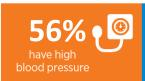
49% need help with

41% need help with toileting

36% need help with bed transfer

20% need help with

## **Common Conditions**





diabetes





heart disease

depression



# **ASSISTED LIVING PROVIDERS**

106 assisted living communities

12% of residents rely on Medicaid for their long term care in assisted living

## **ECONOMIC IMPACT**

Workforce

**Economic Activity** 

Tax Revenue

8,084 direct jobs \$641.4 Million direct \$31.2 Million state/local

11,685 total\* jobs \$1.26 Billion total\* \$105.5 Million federal

\*Total impact is the sum of direct, indirect, and induced effects on the economy of the state. Sources: CDC/NCHS, National Post-acute and Long-Term Care Study (2020), State Licensure Website (Accessed May 2023) IMPLAN Economic Impact Data and Software (2021)