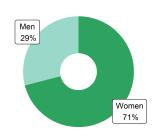


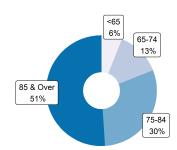


### ASSISTED LIVING RESIDENTS

#### Resident Gender



### Resident Age



# **Activities of Daily Living**



63% need help with


62% need help with

52% need help with toileting

44% need help with bed transfer

27% need help with

## **Common Conditions**



diabetes



heart disease

depression



## **ASSISTED LIVING PROVIDERS**

**2,005** assisted living communities **81,534** beds/units

8% of residents rely on Medicaid for their long term care in assisted living

## **ECONOMIC IMPACT**

Workforce

**Economic Activity** 

Tax Revenue

17,869 direct jobs \$1.36 Billion direct

\$38.3 Million state/local

**26,526** total\* jobs **\$2.89** Billion total\*

\$256.2 Million federal

\*Total impact is the sum of direct, indirect, and induced effects on the economy of the state. Sources: CDC/NCHS, National Post-acute and Long-Term Care Study (2020), State Licensure Website (Accessed May 2023) IMPLAN Economic Impact Data and Software (2021)