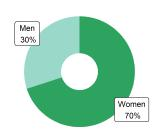


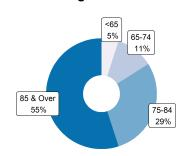


### ASSISTED LIVING RESIDENTS

#### Resident Gender



### Resident Age



# **Activities of Daily Living**



59% need help with

50% need help with

48% need help with toileting

39% need help with bed transfer

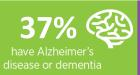
22% need help with

## **Common Conditions**















## **ASSISTED LIVING PROVIDERS**

**486** assisted living communities

4% of residents rely on Medicaid for their long term care in assisted living

## **ECONOMIC IMPACT**

Workforce

**Economic Activity** 

Tax Revenue

9,274 direct jobs \$767.1 Million direct \$54.6 Million state/local

**12,774** total\* jobs **\$1.40** Billion total\* **\$126.7** Million federal

\*Total impact is the sum of direct, indirect, and induced effects on the economy of the state. Sources: CDC/NCHS, National Post-acute and Long-Term Care Study (2020), State Licensure Website (Accessed May 2023) IMPLAN Economic Impact Data and Software (2021)